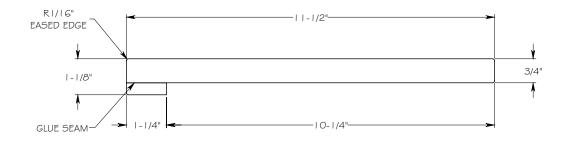
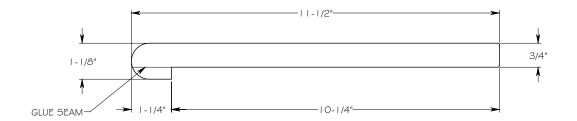
STAIR TREAD PROFILES

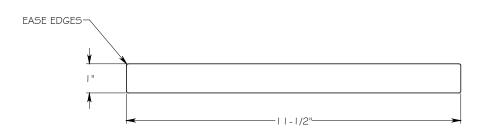
The below profiles are representative of three standard milling profiles for stair treads. Custom designs and profiles are available upon request - please provide drawings. Contact reSAWN for more information.



Stair Tread Profile #1 - Built up Square Nose



Stair Tread Profile #2 - Built up Bull Nose

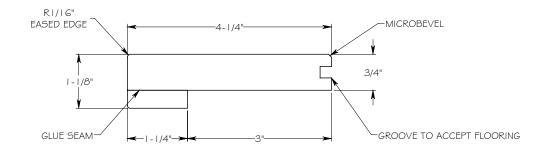


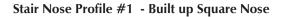


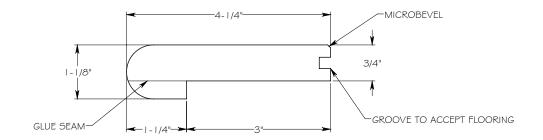
STANDARD NOSING

NOSING PROFILES

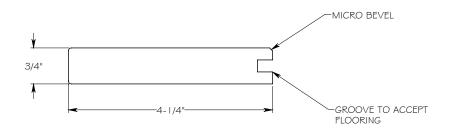
The below profiles are representative of three standard milling profiles. Custom designs and profiles are available upon request - please provide drawings. Additionally, thickness of grooved ends can be adjusted to 3/4" or 5/8" to match flooring as needed. Contact reSAWN for more information.

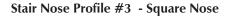






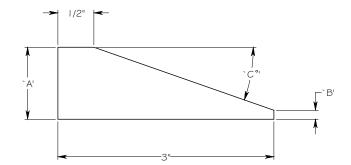
Stair Nose Profile #2 - Built up Bull Nose





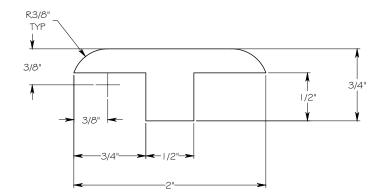
TRANSITIONS

The below profiles are representative standard transition profiles. Custom designs and profiles are available upon request - please provide drawings. Contact reSAWN for more information.



| PART No. | `A' | `В' | °°, ℃ |
|----------|------|------|-------|
| RST-910 | 3/4" | 1/8" | 14° |
| RST-911 | 3/4" | 3/8" | 8.5° |
| RST-912 | 5/8" | 1/8" | 11.3° |
| RST-913 | 5/8" | 3/8" | 5.75° |

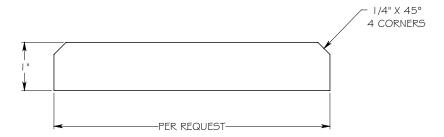
Reducer - see Part # and dimensions for options



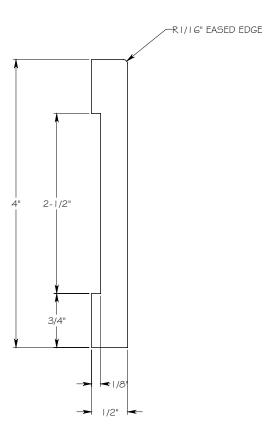
T-molding

TRANSITIONS

The below profiles are representative standard transition profiles. Custom designs and profiles are available upon request - please provide drawings. Contact reSAWN for more information.



Threshold - please advise required width



Wall Base